

**EMAAR SOUTH** 

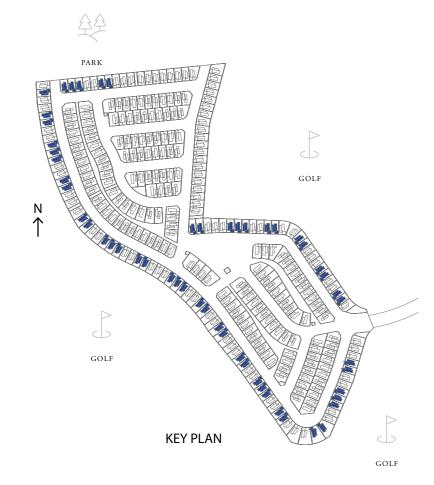
ASTRA & NOVA FLOOR PLANS

**EMAAR** 



# ASTRA 4 BEDROOM - C

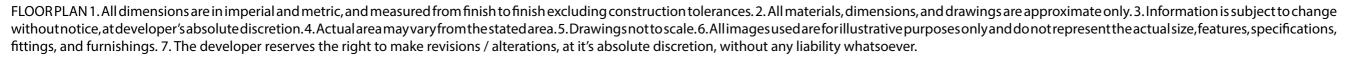
SUITE AREA	2,996.02 SQ.FT.	278.34 SQ.M.
GARAGE AREA	480.18 SQ.FT.	44.61 SQ.M.
BALCONY AREA	401.71 SQ.FT.	37.32 SQ.M.
TOTAL AREA	3,877.91 SQ.FT.	360.27 SQ.M.









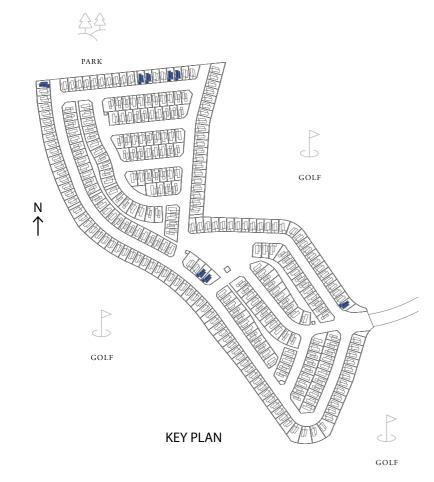






# ASTRA 4 BEDROOM - D

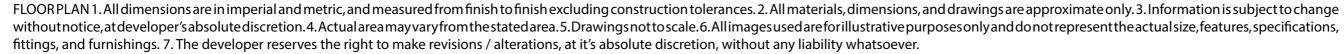
SUITE AREA	2,996.02 SQ.FT.	278.34 SQ.M.
GARAGE AREA	480.18 SQ.FT.	44.61 SQ.M.
BALCONY AREA	401.71 SQ.FT.	37.32 SQ.M.
TOTAL AREA	3,877.91 SQ.FT.	360.27 SQ.M.















## NOVA 4 BEDROOM - C

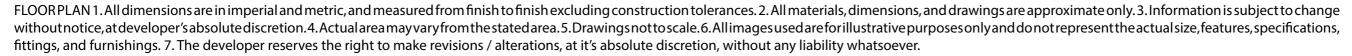
SUITE AREA	3,098.28 SQ.FT.	287.84 SQ.M.
GARAGE AREA	481.79 SQ.FT.	44.76 SQ.M.
BALCONY AREA	302.14 SQ.FT.	28.07 SQ.M.
TOTAL AREA	3,882.22 SQ.FT.	360.67 SQ.M.















### **EMAAR SOUTH**

# NOVA 4 BEDROOM - D

SUITE AREA	3,098.28 SQ.FT.	287.84 SQ.M.
GARAGE AREA	481.79 SQ.FT.	44.76 SQ.M.
BALCONY AREA	302.14 SQ.FT.	28.07 SQ.M.
TOTAL AREA	3,882.22 SQ.FT.	360.67 SQ.M.

